



## / nLight Lighting Controls Platform

## It's not just smarter. It's easier.

nLight is a sensor-based digital lighting controls solution that offers wired and wireless lighting controls that easily connect luminaires, sensors, and other control devices to create a digital network. The nLight platform of products enables ease in specification, installation, and ownership, making it the go-to digital lighting controls platform for specifiers, contractors, and building owners.



## / TABLE OF CONTENTS

04	Code	Requireme	nts for Commo	n Building	Snaces
U <del>-1</del>	Code	Negunenie		ii bullullic	Deaces

- 05 How to Use This Guide
- 06 Enclosed Office Solutions
- 08 Open Plan Office Solutions
- 10 Conference Room Solutions
- 12 Classroom Solutions
- 14 Lobby Solutions
- 16 Corridor Solutions
- 18 Restroom Solutions
- 20 Stairwell Solutions
- 21 Gymnasium Solutions
- Warehouse/Storage Solutions
- 23 Parking Area (Garage), Interior
- 24 Exterior Lighting
- 25 nLight Hybrid Networked Lighting Control
- 26 Requirements Overview
- 28 Luminaires with Networked Embedded Controls from nLight
- 29 Additional Resources





## / ABOUT

#### **About ASHRAE 90.1**

ASHRAE 90.1 is an energy code designed to reduce energy consumption. The ASHRAE 90.1–2013 energy code has specific requirements for lighting controls. The use of advanced lighting controls to synchronize light levels with daylight, occupancy, and multi-level control capability are required in order to be compliant.

#### **About This Guide**

Acuity Brands® offers the nLight® ASHRAE 90.1–2013 Applications Guide as a reference of typical nLight layouts that help make code compliance quicker and easier. The Acuity Brands Design Services Team is also available to support engineers and contractors with detailed design, submittal, and installation. For additional information, please contact your Acuity Brands Sales Representative.

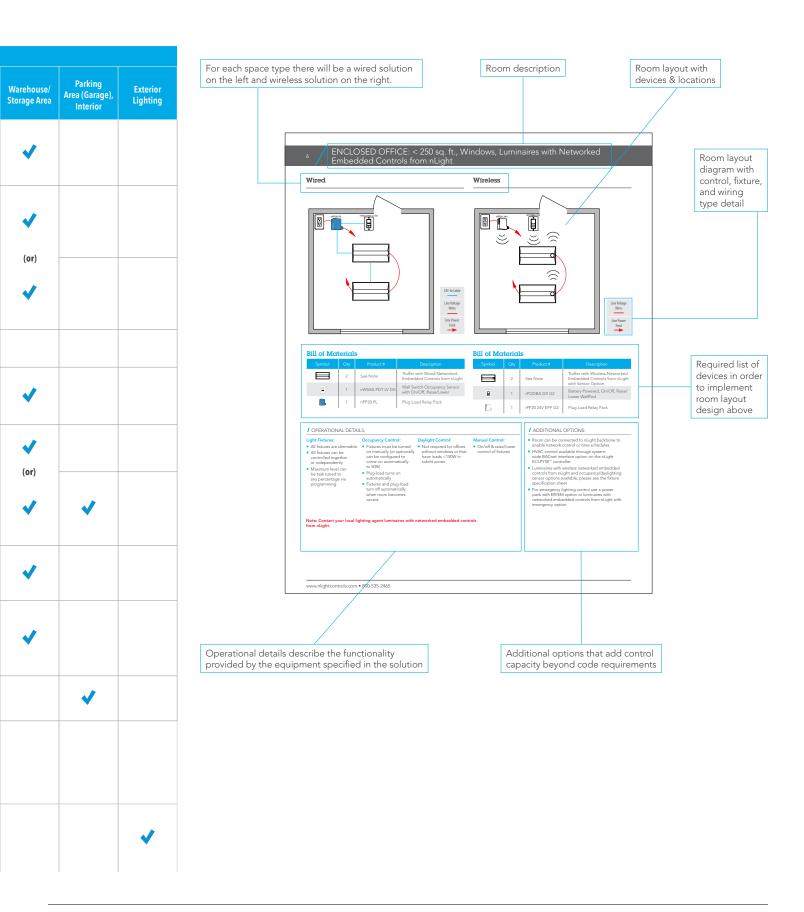
## About nLight

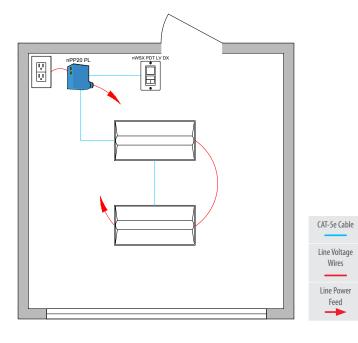
nLight® is a sensor-based digital lighting controls solution that offers wired and wireless lighting controls that easily connect luminaires, sensors, and other control devices to create one digital lighting controls platform to aid in code compliance, reduce energy, and enable advanced networked capabilities. Ideal for practically any application, small to large, indoor to outdoor, nLight offers lighting controls that scale from one room to an entire floor, from one floor to an entire building, from one building to an entire campus.

The chart below is an overview of the Code Requirements for Common Building Spaces. Please use this information as a guide. For specific ASHRAE code requirements please refer to the ASHRAE 90.1–2013 code.

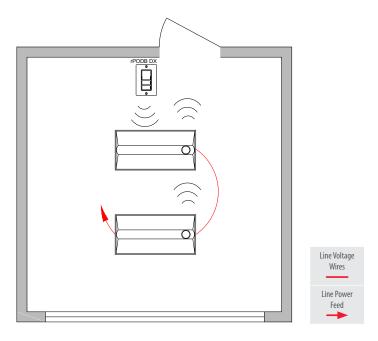
				Space Type								
	Control Requirement*	Code Provision	Code Summary*	Enclosed Office	Open Plan Office	Conference, Meeting, Multipurpose Room	Classroom, Lecture Hall, Training Room	Lobby	Corridor	Restroom	Stairwell	Gymnasium/ Fitness Center
	Local (i.e., Switch) Control	9.4.1.1[a]	There shall be one or more readily accessible manual lighting controls in the space that controls all lighting in the space.  Note: Remote locations permitted for reasons of safety or security.	<b>~</b>	<b>4</b>	<b>4</b>	<b>~</b>	<b>4</b>	<b>4</b>	<b>4</b>	<b>4</b>	<b>4</b>
	Manual ON	9.4.1.1[b]	None of the lighting in the space shall be automatically turned on.	<b>~</b>	<b>~</b>	<b>✓</b>	<b>✓</b>					<b>✓</b>
				(or)	(or)	(or)	(or)					(or)
ontrol	Partial Automatic ON	9.4.1.1[c]	The general lighting shall be allowed to be turned on automatically to 50% of the lighting power.	✓	<b>~</b>	✓	✓					<b>~</b>
On-Off Control	Full Automatic ON	9.4.1.1	Automatically controlled spaces are allowed to turn on to full.					<b>4</b>	<b>4</b>	<b>~</b>	<b>4</b>	
	Automatic Partial OFF Via Occupancy Sensor	9.4.1.1[g]	The general lighting power shall be automatically reduced by at least 50% within 20 minutes of all occupants leaving the space.  Note: Full Off also complies.					<b>4</b>	•		<b>4</b>	
	Automatic Full OFF Via Occupancy Sensor	9.4.1.1[h]	All lighting shall be automatically shut off within 20 minutes of all occupants leaving the space.	<b>4</b>	<b>4</b>	<b>~</b>	<b>~</b>	<b>4</b>	<b>4</b>	<b>4</b>	<b>4</b>	<b>4</b>
	Scheduled Shutoff (i.e. Timeclock)	9.4.1.1[i]	All lighting shall be automatically shut off during periods when the space is scheduled to be unoccupied using a time-of-day operated control.  Note: A signal from another automatic control device or alarm/security system complies.		(or)			(or)	(or)		(or)	(or)
introl	Bi-Level Lighting Control	9.4.1.1[d]	Controlled lighting shall have at least one control step between 30% and 70%, or continuous dimming, in additional to full on and full off.	<b>~</b>	<b>~</b>	<b>~</b>	<b>~</b>				<b>4</b>	<b>~</b>
Light Level Control	Automatic Daylight Responsive Controls for Sidelighting/ Toplighting	9.4.1.1[e] 9.4.1.1[f]	If the general lighting load is 150W or greater in the primary sidelighted or toplighted areas, or 300W or greater in the primary & secondary sidelighted areas, the general lighting in these areas shall be controlled by multi-step or continuous dimming photocontrols.	<b>~</b>	<b>~</b>	<b>✓</b>	<b>~</b>	<b>~</b>	•	<b>4</b>	<b>4</b>	•
slo	Parking Garage Lighting Power Setback	9.4.1.2[b]	Lighting power of each luminaire shall be automatically reduced by a minimum of 30% when there is no activity detected within a lighting zone for 20 minutes.									
Additional Controls	Automatic Receptacle (i.e. Plug Load Control)	8.4.2	50% of all receptacles, and 25% of branch circuit feeders installed for modular furniture, shall be automatically turned off by an occupant sensor within 20 minutes of all occupants leaving the space.  Note: A time of day schedule or a signal from another automatic control device or alam/security system complies.	<b>✓</b>		<b>✓</b>	<b>~</b>					
Exterior Control	Exterior Lighting Controls	9.4.1.4	9.4.1.4[a] Daylight shutoff 9.4.1.4[b] Facade and Landscape lighting shutoff 9.4.1.4[c] Lighting setback									

<sup>\*</sup>Note: This summary is for general information purposes only and is provided without any warranty as to accuracy, completeness, or otherwise. The user should read the applicable code sections for more complete and detailed descriptions of code requirements and exceptions and should consult with a professional engineering or other competent advisor before making any decision or taking any action based on this summary.





## Wireless



#### **Bill of Materials**

Symbol	Qty	Product #	Description
	2	See Note	Luminaire with Wired Networked Embedded Controls from nLight
H	1	nWSX PDT LV DX	Wall Switch Occupancy Sensor with On/Off, Raise/Lower
	1	nPP20 PL	Plug Load Relay Pack

#### **Bill of Materials**

Symbol	Qty	Product #	Description
	2	See Note	Luminaire with Wireless Networked Embedded Controls from nLight
Ė	1	rPODB DX G2	On/Off, Raise/Lower WallPod®

### / OPERATIONAL DETAILS:

#### **Light Fixtures:**

- All fixtures are dimmable
- All fixtures can be controlled together or independently
- Maximum level can be task tuned to any percentage via programming

#### **Occupancy Control:**

- Fixtures must be turned on manually (or optionally can be configured to come on automatically to 50%)
- Plug-load turns on automatically
- Fixtures and plug-load turn off automatically when room becomes vacant

#### **Daylight Control:**

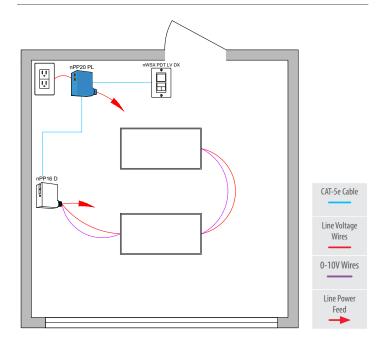
 Not required for offices without windows or that have loads <150W in sidelit zones

#### **Manual Control:**

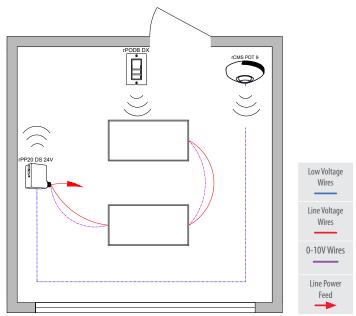
On/off & raise/lower control of fixtures

## / ADDITIONAL OPTIONS:

- Room can be connected to nLight backbone to enable network control or time schedules
- HVAC control available through system-wide BACnet® interface option on the ECLYPSE® controller
- Luminaires with wireless networked embedded controls from nLight and occupancy/daylighting sensor options available, please see the fixture specification sheet
- For emergency lighting control use a power pack with ER/EM option or luminaire with networked embedded controls from nLight with emergency option



## Wireless



## Bill of Materials

	Qty	Product #	Description
	1	nPP16 D EFP	Relay Pack with 0-10V Dimming Output
	1	nWSX PDT LV DX	Wall Switch Occupancy Sensor with On/Off, Raise/Lower
	1	nPP20 PL	Plug Load Relay Pack

#### **Bill of Materials**

Symbol	Qty	Product #	Description
	1	rPP20 DS 24V G2	Relay Pack with 0-10V Dimming Output
Ė	1	rPODB DX G2	On/Off, Raise/Lower WallPod
	1	rCMS PDT 9 G2	Occupancy and Daylight Sensor

## / OPERATIONAL DETAILS:

#### **Light Fixtures:**

- All fixtures are dimmable
- All fixtures are controlled together
- Maximum level can be task tuned to any percentage via programming

## Occupancy Control:

- Fixtures must be turned on manually (or optionally can be configured to come on automatically to 50%)
- Plug-load turns on automatically
- Fixtures and plug-load turn off automatically when room becomes vacant

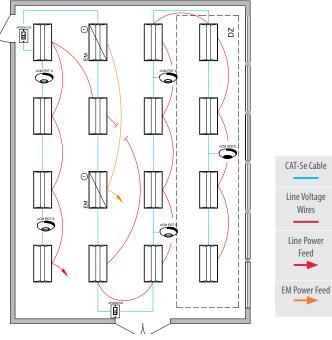
#### **Daylight Control:**

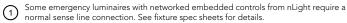
 Not required for offices without windows or that have loads <150W in sidelit zone

#### **Manual Control:**

On/off & raise/lower control of fixtures

- Room can be connected to nLight backbone to enable network control or time schedules
- HVAC control available through system-wide BACnet<sup>®</sup> interface option on the ECLYPSE controller or through occupancy sensor auxiliary relay (AR) contact option
- For emergency lighting control use a power pack with ER/EM option or luminaire with networked embedded controls from nLight with emergency option

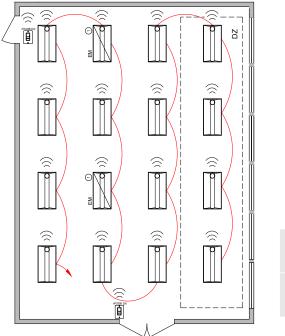




#### **Bill of Materials**

Symbol	Qty	Product #	Description
	14	See Note	Luminaire with Wired Networked Embedded Controls from nLight
	2	See Note	Luminaire with Wired Networked Embedded Controls from nLight with Emergency Option
ů	2	nPODM DX	On/Off, Raise/Lower WallPod
	4	nCM PDT 9 RJB	Occupancy Sensor
	1	nCM ADCX RJB	Daylight Sensor

## Wireless





1) Fixtures assumed to be battery backup

#### **Bill of Materials**

Symbol	Qty	Product #	Description
	14	See Note	Luminaire with Wireless Networked Embedded Controls from nLight
	2	See Note	Luminaire with Wireless Networked Embedded Controls from nLight with Battery Option
Ė	2	rPODB DX G2	On/Off, Raise/Lower WallPod

## / OPERATIONAL DETAILS:

#### **Light Fixtures:**

- All fixtures are dimmable
- All fixtures are controlled together or independently
- Maximum level can be task tuned to any percentage via programming

#### **Occupancy Control:**

- Fixtures must be turned on manually (or optionally can be configured to come on automatically to 50%)
- Fixtures turn off automatically when room becomes vacant

## **Daylight Control:**

- Smooth continuous dimming
- Custom grouping of fixtures into separate daylight zones (max. number zones = number of fixtures)

Feed

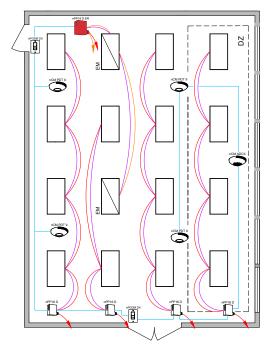
 Not required for offices without windows or that have loads <150W in sidelit zones

## **Manual Control:**

On/off & raise/lower control of fixtures

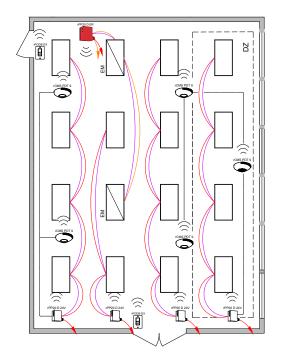
#### / ADDITIONAL OPTIONS:

- Room can be connected to nLight backbone to enable network control or time schedules
- HVAC control available through system-wide BACnet® interface option on the ECLYPSE controller or through occupancy sensor auxiliary relay (AR) contact option
- Luminaires with wireless networked embedded controls from nLight and occupancy/daylighting sensor options available, please see the fixture specification sheet
- For emergency lighting control use a power pack with ER/EM option or luminaire with networked embedded controls from nLight with emergency option





## Wireless





#### **Bill of Materials**

Symbol	Qty	Product #	Description
	4	nPP16 D EFP	Relay Pack with 0-10V Dimming Output
	1	nPP16 D ER EFP	Emergency Relay Pack with 0-10V Dimming Output
Ê	2	nPODM DX	On/Off, Raise/Lower WallPod
	4	nCM PDT 9 RJB	Occupancy Sensor
	1	nCM ADCX RJB	Daylight Sensor

#### **Bill of Materials**

Symbol	Qty	Product #	Description
	4	rPP20 D 24V EFP G2	Relay Pack with 0-10V Dimming Output
	1	rPP20 D ER EFP G2	Emergency Relay Pack with 0-10V Dimming Output
Ė	2	rPODB DX G2	On/Off, Raise/Lower WallPod
	5	rCMS PDT 9 G2	Occupancy and Daylight Sensor

## / OPERATIONAL DETAILS:

#### **Light Fixtures:**

- All fixtures are dimmable
- Each row controlled independently
- Maximum level can be task tuned to any percentage via programming

## Occupancy Control:

- Fixtures must be turned on manually (or optionally can be configured to come on automatically to 50%)
- Fixtures turn off automatically when room becomes vacant

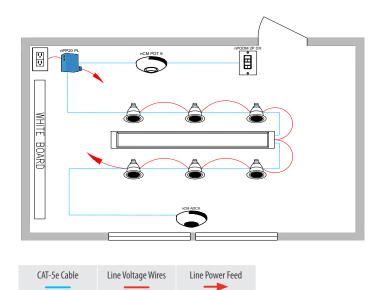
## Daylight Control:

- Smooth continuous dimming
- Daylight zones defined by rows
- Not required for offices without windows or that have loads <150W in sidelit zones

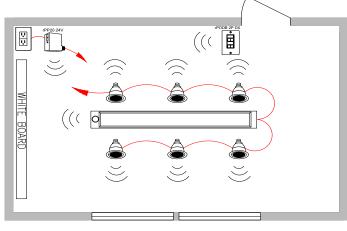
## Manual Control:

On/off & raise/lower control of fixtures

- Room can be connected to nLight backbone to enable network control or time schedules
- HVAC control available through system-wide BACnet® interface option on the ECLYPSE controller or through occupancy sensor auxiliary relay (AR) contact option
- For emergency lighting control use a power pack with ER/EM option or luminaire with networked embedded controls from nLight with emergency option



## Wireless





#### **Bill of Materials**

Symbol	Qty	Product #	Description
	1	See Note	Linear Luminaire with Wired Networked Embedded Controls from nLight
	6	See Note	Downlight with Wired Networked Embedded Controls from nLight
	1	nPODM 2P DX	2-Pole On/Off, Raise/ Lower WallPod
	1	nCM PDT 9 RJB	Occupancy Sensor
	1	nCM ADCX RJB	Daylight Sensor
	1	nPP20 PL	Plug Load Relay Pack

#### **Bill of Materials**

Symbol	Qty	Product #	Description
	1	See Note	Luminaire with Wireless Networked Embedded Controls from nLight
	6	See Note	Downlight with Wireless Networked Embedded Controls from nLight
	1	rPODB 2P DX G2	2-Pole On/Off, Raise/ Lower WallPod
	1	rPP20 24V EFP G2	Plug Load Relay Pack

#### / OPERATIONAL DETAILS:

#### **Light Fixtures:**

- All fixtures are dimmable
   Fixtures must be
- Maximum level can be task tuned to any percentage via programming
- A/V zone can be programmed to control two fixtures in front of the whiteboard

#### Occupancy Control:

- Fixtures must be turned on manually (or optionally can be configured to come on automatically to 50%)
- Plug-load turns on automatically
- Fixtures and plug-load turn off automatically when room becomes vacant

#### **Daylight Control:**

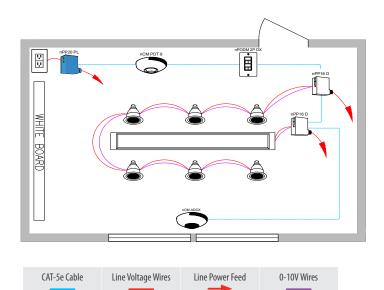
- Smooth continuous dimming
- Custom grouping of fixtures into separate daylight zones (max number zones = number of fixtures)
- Not required for areas without windows or that have loads <150w in sidelit zones

#### Manual Control:

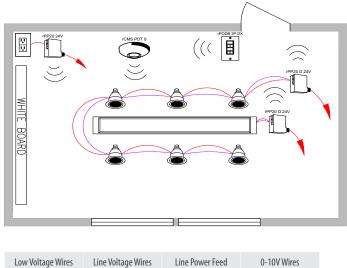
 On/off & raise lower control of two zones of fixtures

#### / ADDITIONAL OPTIONS:

- Room can be connected to nLight backbone to enable network control or time schedules
- HVAC control available through system-wide BACnet<sup>®</sup> interface option on the ECLYPSE controller or through occupancy sensor auxiliary relay (AR) contact option
- Luminaires with wireless networked embedded controls from nLight and occupancy/daylighting sensor options available, please see the fixture specification sheet
- For emergency lighting control use a power pack with ER/EM option or luminaire with networked embedded controls from nLight with emergency option



## Wireless



#### **Bill of Materials**

Symbol	Qty	Product #	Description
	2	nPP16 D EFP	Relay Pack with 0-10V Dimming Output
	1	nPODM 2P DX	2-Pole On/Off, Raise/ Lower WallPod
	1	nCM PDT 9 RJB	Occupancy Sensor
	1	nCM ADCX RJB	Daylight Sensor
	1	nPP20 PL	Plug Load Relay Pack

#### **Bill of Materials**

Symbol	Qty	Product #	Description
	2	rPP20 D 24V EFP G2	Relay Pack with 0-10V Dimming Output
ė	1	rPODB 2P DX G2	2-Pole On/Off, Raise/ Lower WallPod
	1	rCMS PDT 9 G2	Occupancy and Daylight Sensor
	1	rPP20 24V EFP G2	Plug Load Relay Pack

#### / OPERATIONAL DETAILS:

#### **Light Fixtures:**

- All fixtures are dimmable
   Fixtures must be
- Maximum level can be task tuned to any percentage via programming

#### **Occupancy Control:**

- turned on manually (or optionally can be configured to come on automatically to 50%)
- Plug-load turns on automatically
- Fixtures and plug-load turn off automatically when room becomes

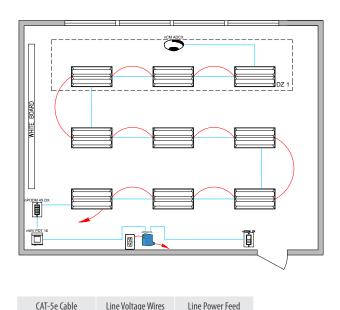
#### **Daylight Control:**

- Smooth continuous dimming
- Daylight zones defined
- Not required for areas without windows or that have loads <150W in sidelit zones

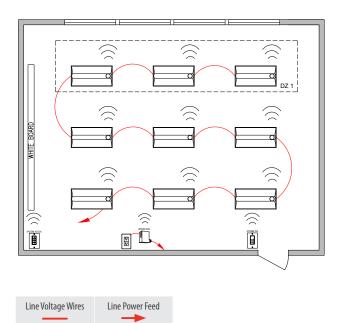
#### Manual Control:

On/off & raise lower control of two zones of fixtures

- Room can be connected to nLight backbone to enable network control or time schedules
- HVAC control available through system-wide BACnet® interface option on the ECLYPSE controller or through occupancy sensor auxiliary relay (AR) contact option
- For emergency lighting control use a power pack with ER/EM option or luminaire with networked embedded controls from nLight with emergency



## Wireless



#### **Bill of Materials**

Symbol	Qty	Product #	Description
	9	See Note	Luminaire with Wired Networked Embedded Controls from nLight
ů o	1	nPODM DX	On/Off, Raise/Lower WallPod
	1	nWV PDT 16	Dual Technology Wide View Occupancy Sensor
Ē	1	nPODM 4S DX	Teacher Station — 4 Scene Control with Master On/Off & Raise/Lower
	1	nCM ADCX RJB	Daylight Sensor
	1	nPP20 PL	Plug Load Relay Pack

#### **Bill of Materials**

Symbol	Qty	Product #	Description
	9	See Note	Luminaires with Wireless Networked Embedded Controls from nLight
Ė	1	rPODB DX G2	On/Off, Raise/Lower WallPod
<b>=</b>	1	rPODB 4S DX G2	Teacher Station — 4 Scene Control with Master On/Off & Raise/Lower
	1	rPP20 24V EFP G2	Plug Load Relay Pack

### / OPERATIONAL DETAILS:

## **Light Fixtures:**

- All fixtures are dimmable
- All fixtures are controlled together or independently
- Maximum level can be task tuned to any percentage via programming

## Occupancy Control:

- Fixtures must be turned on manually (or optionally can be configured to some on automatically to 50%)
- Plug-load turns on automatically
- Fixtures and plug-load turn off automatically when room becomes vacant

## Daylight Control:

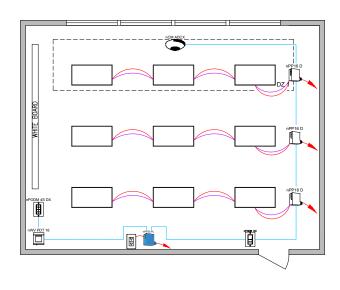
- Smooth continuous dimming
- Custom grouping of fixtures into separate daylight zones (max number zones = number of fixtures)
- Not required for areas without windows or that have loads <150W in sidelit zones

## Manual Control:

- On/off & raise/lower control of entire room
- Teacher station with 4 preset scenes

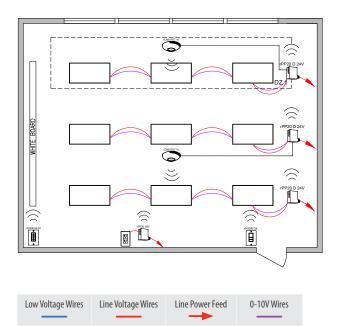
## / ADDITIONAL OPTIONS:

- Room can be connected to nLight backbone to enable network control or time schedules
- HVAC control available through system-wide BACnet<sup>®</sup> interface option on the ECLYPSE controller
- Luminaires with wireless networked embedded controls from nLight and occupancy/daylighting sensor options available, please see the fixture specification sheet
- For emergency lighting control use a power pack with ER/EM option or luminaire with networked embedded controls from nLight with emergency option



# CAT-5e Cable Line Voltage Wires Line Power Feed 0-10V Wires

## Wireless



#### **Bill of Materials**

Symbol	Qty	Product #	Description
	3	nPP16 D EFP	Relay Module with 0-10V Dimming Output
ů ů	1	nPODM DX	On/Off, Raise/Lower WallPod
	1	nWV PDT 16	Dual Technology Wide View Occupancy Sensor
I	1	nPODM 4S DX	Teacher Station — 4 Scene Control with Master On/Off & Raise/Lower
	1	nCM ADCX RJB	Daylight Sensor
	1	nPP20 PL	Plug Load Relay Pack

## **Bill of Materials**

Symbol	Qty	Product #	Description
	3	rPP20 D 24V EFP G2	Relay Pack with 0-10V Dimming Output
ů ů	1	rPODB DX G2	On/Off, Raise/Lower WallPod
	2	rCMS PDT 10 G2	Occupancy and Daylight Sensor
	1	rPODB 4S DX G2	Teacher Station — 4 Scene Control with Master On/Off & Raise/Lower
	1	rPP20 24V EFP G2	Plug Load Relay Pack

### / OPERATIONAL DETAILS:

## **Light Fixtures:**

- All fixtures are dimmable
- Each row can be controlled independently
- Maximum level can be task tuned to any percentage via programming

## **Occupancy Control:**

- Fixtures must be turned on manually (or optionally can be configured to come on automatically to 50%)
- Plug-load turns on automatically
- Fixtures and plug-load turn off automatically when room becomes vacant

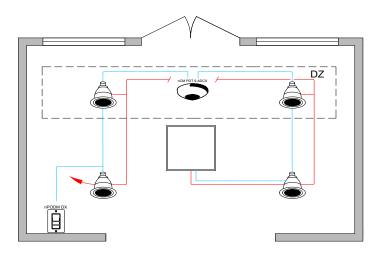
## **Daylight Control:**

- Smooth continuous dimming
- Daylight zones defined by rows
- Not required for areas without windows or that have loads <150W in sidelit zones

## **Manual Control:**

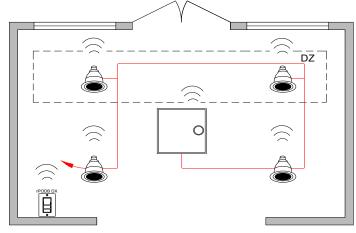
- Master on/off & raise/ lower control of entire room
- Teacher station with 4 preset scenes

- Room can be connected to nLight backbone to enable network control or time schedules
- HVAC control available through system-wide BACnet<sup>®</sup> interface option on the ECLYPSE controller or through occupancy sensor auxiliary relay (AR) contact option
- For emergency lighting control use a power pack with ER/EM option or luminaire with networked embedded controls from nLight with emergency option



## CAT-5e Cable Line Voltage Wires Line Power Feed

## Wireless





#### **Bill of Materials**

Symbol	Qty	Product #	Description
	4	See Notes	Downlight with Wired Networked Embedded Controls from nLight
0	1	See Notes	Troffer (recessed) with Wired Networked Embedded Controls from nLight
Ė	1	nPODM DX	On/Off, Raise/Lower WallPod
	1	nCM PDT 9 ADCX	Occupancy and Daylight Sensor

#### **Bill of Materials**

Symbol	Qty	Product #	Description
	4	See Notes	Downlight with Wireless Networked Embedded Controls from nLight
0	1	See Notes	Troffer (recessed) with Wireless Networked Embedded Controls from nLight
Ė	1	rPODB DX G2	On/Off, Raise/Lower WallPod

## / OPERATIONAL DETAILS:

#### **Light Fixtures:**

- All fixtures are dimmable
- All fixtures are controlled together or independently
- Maximum level can be task tuned to any percentage via programming

#### **Occupancy Control:**

- Fixtures automatically go to full bright when occupied
- Fixtures automatically turn off when room becomes vacant

#### **Daylight Control:**

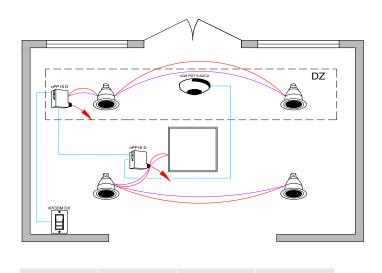
- Smooth continuous dimming
- Custom grouping of fixtures into separate daylight zones (max number zones = number of fixtures)
- Not required for areas without windows or that have loads <150W in sidelit zones

#### **Manual Control:**

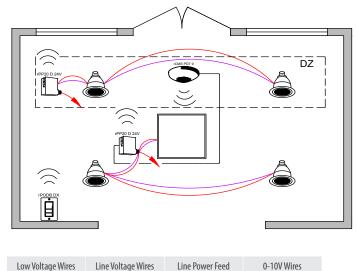
 On/off & raise/lower control of fixtures

## / ADDITIONAL OPTIONS:

- Room can be connected to nLight backbone to enable network control or time schedules
- HVAC control available through system-wide BACnet<sup>®</sup> interface option on the ECLYPSE controller
- Luminaires with wireless networked embedded controls from nLight and occupancy/daylighting sensor options available, please see the fixture specification sheet
- For emergency lighting control use a power pack with ER/EM option or luminaire with networked embedded controls from nLight with emergency option



## Wireless



# CAT-5e Cable Line Voltage Wires Line Power Feed 0-10V Wires Low Voltage Wires Line

## **Bill of Materials**

Symbol	Qty	Product #	Description
	2	nPP16 D EFP	Relay Pack with 0-10V Dimming Output
Ė	1	nPODM DX	On/Off, Raise/Lower WallPod
	1	nCM PDT 9 ADCX	Occupancy and Daylight Sensor

#### **Bill of Materials**

Symbol	Qty	Product #	Description
	2	rPP20 D 24V EFP G2	Relay Pack with 0-10V Dimming Output
Ė	1	rPODB DX G2	On/Off, Raise/Lower WallPod
	1	rCMS PDT 9 G2	Occupancy and Daylight Sensor

#### / OPERATIONAL DETAILS:

#### **Light Fixtures:**

- All fixtures are dimmable
- Maximum level can be task tuned to any percentage via programming

#### **Occupancy Control:**

- Fixtures automatically go to full bright when occupied
- Fixtures automatically turn off when room becomes vacant

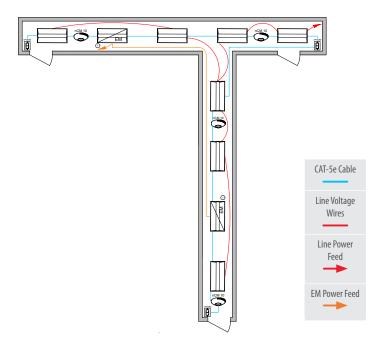
#### **Daylight Control:**

- Smooth continuous dimming
- Daylight zones defined by relay module wiring
- Not required for areas without windows or that have loads <150W in sidelit zones

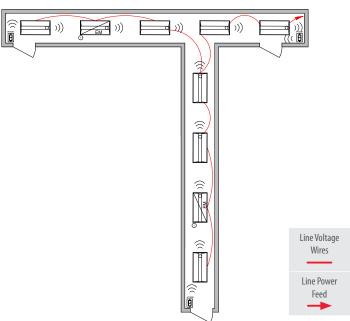
#### **Manual Control:**

On/off & raise/lower control of fixtures

- Room can be connected to nLight backbone to enable network control or time schedules
- HVAC control available through system-wide BACnet® interface option on the ECLYPSE controller or through occupancy sensor auxiliary relay (AR) contact option
- For emergency lighting control use a power pack with ER/EM option or luminaire with networked embedded controls from nLight with emergency option



## Wireless



#### **Bill of Materials**

Symbol	Qty	Product #	Description
	7	See Note	Luminaire with Wired Networked Embedded Controls from nLight
	2	See Note	Luminaire with Wired Networked Embedded Controls from nLight with Emergency Option
	3	nPODM	On/Off WallPod
	4	nCM 10 RJB	Occupancy Sensor

## **Bill of Materials**

Symbol	Qty	Product #	Description
	7	See Note	Luminaire with Wireless Networked Embedded Controls from nLight
	2	See Note	Luminaire with Wireless Networked Embedded Controls from nLight with Battery Option
Ė	3	rPODB G2	On/Off WallPod

## / OPERATIONAL DETAILS:

#### **Light Fixtures:**

- All fixtures are dimmable
- All fixtures are controlled together or independently
- Maximum level can be task tuned to any percentage via programming

## Occupancy Control:

- Fixtures automatically go to full bright when occupied
- Fixtures automatically turn off or optionally can be configured to drop to low dim setting when space becomes vacant

## **Daylight Control:**

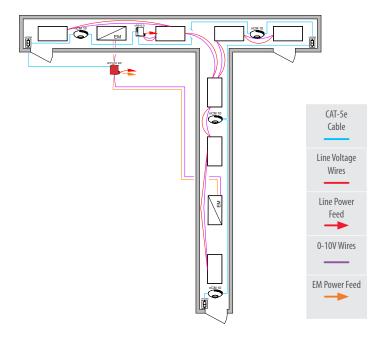
 Not required for areas without windows or that have loads <150W in sidelit zones

#### Manual Control:

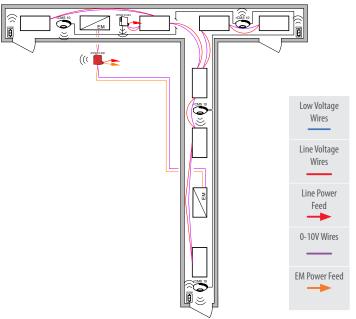
On/off control of fixtures

## / ADDITIONAL OPTIONS:

- Room can be connected to nLight backbone to enable network control or time schedules
- HVAC control available through system-wide BACnet<sup>®</sup> interface option on the ECLYPSE controller
- Luminaires with wireless networked embedded controls from nLight and occupancy/daylighting sensor options available, please see the fixture specification sheet
- For emergency lighting control use a power pack with ER/EM option or luminaire with networked embedded controls from nLight with emergency option



## Wireless



## **Bill of Materials**

Symbol	Qty	Product #	Description
	1	nPP16 D EFP	Relay Pack with 0-10V Dimming Output
	1	nPP16 D ER EFP	Emergency Relay Pack with 0-10V Dimming Output
	4	nCM 10 RJB	Occupancy Sensor
Ė	3	nPODM	On/Off WallPod

## **Bill of Materials**

Symbol	Qty	Product #	Description
	1	rPP20 D 24V EFP G2	Relay Pack with 0-10V Dimming Output
	1	rPP20 D ER EFP G2	Emergency Relay Pack with 0-10V Dimming Output
	4	rCMS 10 G2	Occupancy Sensor
Ė	3	rPODB G2	On/Off WallPod

## / OPERATIONAL DETAILS:

## **Light Fixtures:**

- All fixtures are dimmable
- Maximum level can be task tuned to any percentage via programming

## Occupancy Control:

- Fixtures automatically go to full bright when occupied
- Fixtures automatically turn off or optionally can be configured to drop to low dim setting when space becomes vacant

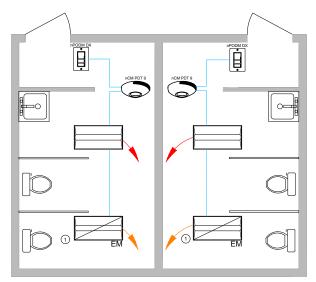
## **Daylight Control:**

 Not required for areas without windows or that have loads <150W in sidelit zones

## Manual Control:

 On/off control of fixtures

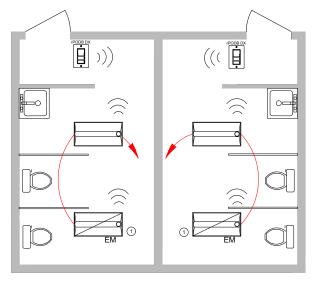
- Room can be connected to nLight backbone to enable network control or time schedules
- HVAC control available through system-wide BACnet<sup>®</sup> interface option on the ECLYPSE controller
- For emergency lighting control use a power pack with ER/EM option or luminaire with networked embedded controls from nLight with emergency option



O Some emergency luminaires with networked embedded controls from nLight require a normal sense line connection. See fixture spec sheet for details.



## Wireless



1) Fixtures assumed to be battery backup



#### **Bill of Materials**

Symbol	Qty	Product #	Description
	2	See Note	Luminaire with Wired Networked Embedded Controls from nLight
	2	See Note	Luminaire with Wired Networked Embedded Controls from nLight with the Emergency Option
*	2	nPODM DX	On/Off, Raise/Lower WallPod

## **Bill of Materials**

Symbol	Qty	Product #	Description
	2	See Note	Luminaire with Wireless Networked Embedded Controls from nLight
	2	See Note	Luminaire with Wireless Networked Embedded Controls from nLight with the Battery Option
	2	rPODB DX G2	On/Off, Raise/Lower WallPod

/ ADDITIONAL OPTIONS:

#### / OPERATIONAL DETAILS:

#### Light Fixtures:

- All fixtures are dimmable
- All fixtures are controlled together or independently (per room)
- Maximum level can be task tuned to any percentage via programming

### Occupancy Control:

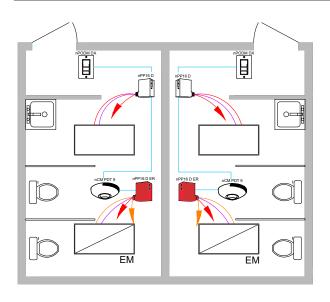
- Fixtures automatically go to full bright when occupied (or optionally can be configured to come on automatically to 50%)
- Fixtures automatically turn off or optionally can be configured to drop to low dim setting when space becomes vacant

#### Manual Control:

- On/off & raise/lower control of fixtures
- If switch poses safety concerns, optionally can be programmed for "on only"

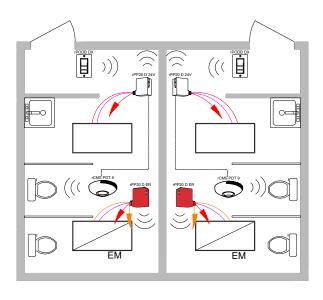
#### trol: Room can be d

- Room can be connected to nLight backbone to enable network control or time schedules
- HVAC control available through system-wide BACnet<sup>®</sup> interface option on the ECLYPSE controller or through occupancy sensor auxiliary relay (AR) contact option
- Luminaires with wireless networked embedded controls from nLight and occupancy/daylighting sensor options available, please see the fixture specification sheet
- For emergency lighting control use a power pack with ER/EM option or luminaire with networked embedded controls from nLight with emergency option



# CAT-5e Cable 0-10V Wires Line Voltage Wires Line Power Feed EM Power Feed

## Wireless



Low Voltage Wires	0-10V Wires	Line Voltage Wires	Line Power Feed	EM Power Feed
			-	-

## **Bill of Materials**

Symbol	Qty	Product #	Description
	2	nPP16 D EFP	Relay Pack with 0-10V Dimming Output
	2	nPP16 D ER EFP	Emergency Module with 0-10V Dimming Output
ů	2	nPODM DX	On/Off & Raise/ Lower WallPod
	2	nCM PDT 9 RJB	Occupancy Sensor

## **Bill of Materials**

Symbol	Qty	Product #	Description
	2	rPP20 D 24V EFP G2	Relay Pack with 0-10V Dimming Output
	2	rPP20 D ER EFP G2	Emergency Relay Pack with 0-10V Dimming Output
	2	rPODB DX G2	On/Off & Raise/ Lower WallPod
	2	rCMS PDT 9 G2	Occupancy Sensor

## / OPERATIONAL DETAILS:

#### **Light Fixtures:**

- All fixtures are dimmable
- Maximum level can be task tuned to any percentage via programming

#### **Occupancy Control:**

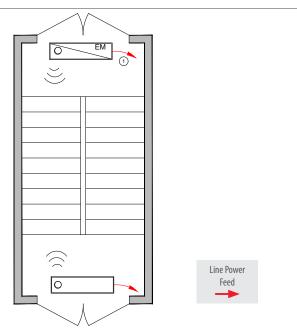
- Fixtures automatically go to full bright when occupied (or optionally can be configured to come on automatically to 50%)
- Fixtures automatically turn off or optionally can be configured to drop to low dim setting when space becomes vacant

#### **Manual Control:**

- On/off & raise/lower control of fixtures
- If switch poses safety concerns, optionally can be programmed for "on only"

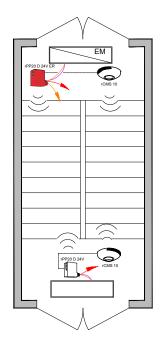
- Room can be connected to nLight backbone to enable network control or time schedules
- HVAC control available through system-wide BACnet<sup>®</sup> interface option on the ECLYPSE controller or through occupancy sensor auxiliary relay (AR) contact option
- Luminaires with wireless networked embedded controls from nLight and occupancy/daylighting sensor options available, please see the fixture specification sheet
- For emergency lighting control use a power pack with ER/EM option or luminaire with networked embedded controls from nLight with emergency option

# Luminaires with Wireless Networked Embedded Controls from nLight



#### 1 Fixtures assumed to be battery backup

## Wireless with 0-10V Dimming Fixtures





## **Bill of Materials**

Symbol	Qty	Product #	Description
0	1	See Note	Luminaire with Wireless Networked Embedded Controls from nLight
	1	See Note	Luminaire with Wireless Networked Embedded Controls from nLight with Battery Option

#### **Bill of Materials**

Symbol	Qty	Product #	Description
	1	rPP20 D 24V EFP G2	Relay Pack with 0-10V Dimming Output
	1	rPP20 D 24V ER EFP G2	Emergency Relay Pack with 0-10V Dimming Output
	2	rCMS 10 G2	Occupancy and Daylight Sensor

#### / OPERATIONAL DETAILS:

#### **Light Fixtures:**

- All fixtures are dimmable
- Maximum level can be task tuned to any percentage via programming

#### **Occupancy Control:**

- Fixtures automatically go to full bright when occupied
- Fixtures automatically turn off or optionally can be configured to drop to low dim setting when space becomes vacant

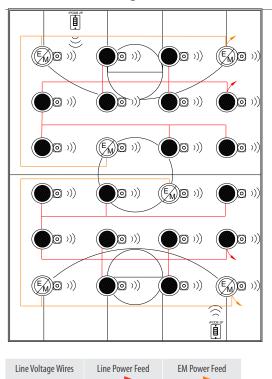
## Manual Control:

 Safety may preclude the use of a manual control in these areas

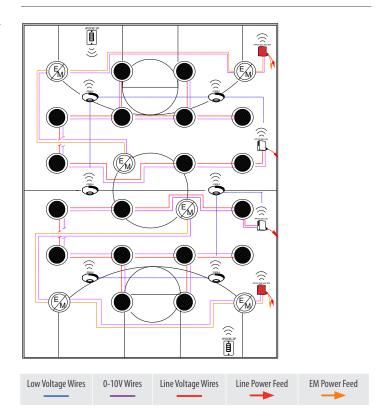
Note: Contact your local lighting agent for more information on luminaires with networked embedded controls from nLight.

- Room can be connected to nLight backbone to enable network control or time schedules
- HVAC control available through system-wide BACnet<sup>®</sup> interface option on the ECLYPSE controller or through occupancy sensor auxiliary relay (AR) contact option
- Luminaires with wireless networked embedded controls from nLight and occupancy/daylighting sensor options available, please see the fixture specification sheet
- For emergency lighting control use a power pack with ER/EM option or luminaire with networked embedded controls from nLight with emergency option

# Luminaires with Wireless Networked Embedded Controls from nLight



## Wireless with 0-10V Dimming Fixtures



### **Bill of Materials**

Symbol	Qty	Product #	Description
	18	See Notes	Luminaire with Wireless Networked Embedded Controls from nLight
	6	See Notes	Luminaire with Wireless Networked Embedded Controls from nLight with Emergency Option
İ	2	rPODB 2P G2	2-Pole On/Off WallPod

## **Bill of Materials**

Symbol	Qty	Product #	Description
	2	rPP20 D 24V EFP G2	Relay Pack with 0-10V Dimming Output
	2	rPP20 D 24V ER EFP G2	Emergency Relay Pack with 0-10V Dimming Output
ė	2	rPODB 2P G2	2-Pole On/Off WallPod
	6	rCMS 6 G2	High Bay Occupancy Sensor

## / OPERATIONAL DETAILS:

#### **Light Fixtures:**

- All fixtures are dimmable
- Maximum level can be task tuned to any percentage via programming

#### **Occupancy Control:**

- Fixtures automatically go to full bright when occupied
- Fixtures automatically turn off or optionally can be configured to drop to low dim setting when space becomes vacant

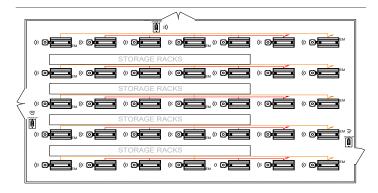
#### **Daylight Control:**

- Daylight responsive controls lights to full off when adequate daylight present
- Not required for spaces without skylights or that have loads
   150W in toplit zones

## / ADDITIONAL OPTIONS:

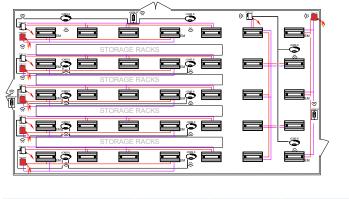
- Room can be connected to nLight backbone to enable network control or time schedules
- HVAC control available through system-wide BACnet<sup>®</sup> interface option on the ECLYPSE controller or through occupancy sensor auxiliary relay (AR) contact option
- Luminaires with wireless networked embedded controls from nLight and occupancy/daylighting sensor options available, please see the fixture specification sheet
- For emergency lighting control use a power pack with ER/EM option or luminaire with networked embedded controls from nLight with emergency option

# Luminaires with Wireless Networked Embedded Controls from nLight





## Wireless with 0-10V Dimming Fixtures



## Low Voltage Wires 0-10V Wires Line Voltage Wires Line Power Feed EM Power Feed

#### **Bill of Materials**

Symbol	Qty	Product #	Description
0	20	IBG Series	Luminaire with Wireless Networked Embedded Controls from nLight
	15	IBG Series	Luminaire with Wireless Networked Embedded Controls from nLight with Emergency Option
İ	3	rPODB 2P G2	2-Pole On/Off WallPod

#### **Bill of Materials**

Symbol	Qty	Product #	Description
	6	rPP20 D 24V EFP G2	Relay Pack with 0-10V Dimming Output
	6	rPP20 D ER EFP G2	Emergency Relay Pack with 0-10V Dimming Output
ė	3	rPODB 2P G2	2-Pole On/Off WallPod
	12	rCMS 6 G2	Occupancy Sensor

#### / OPERATIONAL DETAILS:

## **Light Fixtures:**

- All fixtures are dimmable
- Maximum level can be task tuned to any percentage via programming

## **Occupancy Control:**

- Fixtures automatically go to full bright when occupied
- Fixtures automatically turn off or optionally can be configured to drop to low dim setting when space becomes vacant

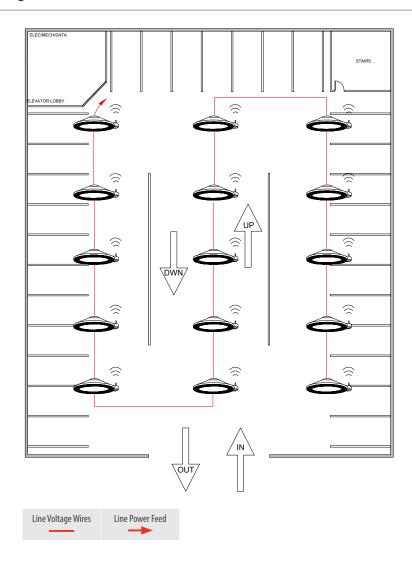
## **Daylight Control:**

- Daylight responsive controls lights to full off when adequate daylight present
- Not required for spaces without skylights or that have loads
   150W in toplit zones

#### / ADDITIONAL OPTIONS:

- Room can be connected to nLight backbone to enable network control or time schedules
- HVAC control available through system-wide BACnet<sup>®</sup> interface option on the ECLYPSE controller or through occupancy sensor auxiliary relay (AR) contact option
- Luminaires with wireless networked embedded controls from nLight and occupancy/daylighting sensor options available, please see the fixture specification sheet
- For emergency lighting control use a power pack with ER/EM option or luminaire with networked embedded controls from nLight with emergency option

## Wireless Parking Garage



#### **Bill of Materials**

Symbol	Qty	Product #	Description	
	15	See Notes	Luminaire with Wireless Networked Embedded Controls from nLight	

## / OPERATIONAL DETAILS:

#### **Light Fixtures:**

- All fixtures are dimmable
- All fixtures can be controlled together or independently
- Maximum level can be task tuned to any percentage via programming

#### **Occupancy Control:**

- Fixtures automatically go to full bright when occupied
- Fixtures automatically turn off or optionally can be configured to drop to low dim setting when space becomes vacant

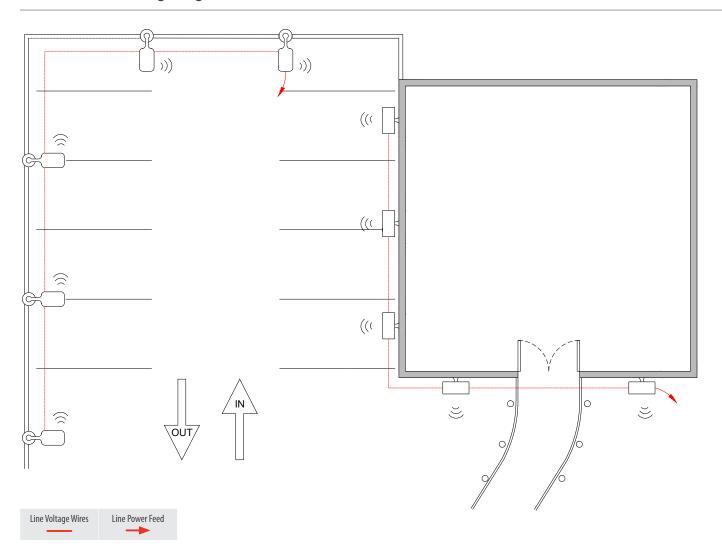
#### **Daylight Control:**

 Daylight responsive controls lights to full off when adequate daylight present

## / ADDITIONAL OPTIONS:

- Devices can be connected to nLight backbone to embedded network control or time schedules, including astronomical time schedules for shutoff
- Luminaires with wireless networked embedded controls from nLight and occupancy/daylighting sensor options available, please see the fixture specification sheet
- For emergency lighting control use a power pack with ER/EM option or luminaire with networked embedded controls from nLight with emergency option

## **Wireless Exterior Lighting**



#### **Bill of Materials**

Symbol	Qty	Product #	Description	
	5	See Notes	Area Luminaire with Wireless Networked Embedded Controls from nLight	
	5	See Notes	Wall Mount with Wireless Networked Embedded Controls from nLight	

## / OPERATIONAL DETAILS:

#### **Light Fixtures:**

- All fixtures are dimmable
- All fixtures can be controlled together or independently
- Maximum level can be task tuned to any percentage via programming

#### **Occupancy Control:**

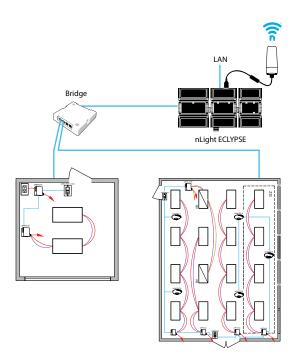
- Fixtures automatically go to full bright when occupied
- Fixtures automatically turn off or optionally can be configured to drop to low dim setting when space becomes vacant

#### **Daylight Control:**

 Daylight responsive controls lights to full off when adequate daylight present

## Note: Contact your local lighting agent for more information on luminaires with networked embedded controls from nLight.

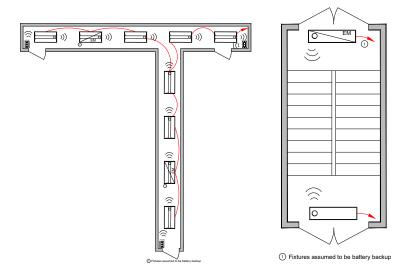
- Devices can be connected to nLight backbone to embedded network control or time schedules, including astronomical time schedules for lighting shutoff (9.4.1.4[b]) and lighting setback (9.4.1.4[c])
- Luminaires with wireless networked embedded controls from nLight and occupancy/daylighting sensor options available, please see the fixture specification sheet
- For emergency lighting control use a power pack with ER/EM option or luminaire with networked embedded controls from nLight with emergency option





## **Bill of Materials**

Symbol	Qty	Product #	Description
	1	nBRG 8 KIT	8-Port Backbone Bridge
	1	nECY MVOLT ENC	nLight ECLYPSE Network System Controller and Optional BMS Interface
	1	nECYD NLTAIR G2	nLight AIR Adapter



## Programmable Time Clock Control:

Although not pictured within each of the individual room design guides, each nLight controlled space can be connected via an nLight backbone to create a networked nLight lighting control system capable of meeting the requirements of ASHRAE 90.1 scheduled shutoff, provision 9.4.1.4[i]. A networked system also enables astronomical time clock control.

	Control Code Requirement Provision		nLight Solution Details		
	Local (i.e. Switch) Control	9.4.1.1[a]	nLight WallPod devices provide a user with local control of lighting within an nLight controlled space. WallPods are available in multiple styles – each with varying features and user experiences.		
			Push-Button WallPod	Graphic WallPod*	
			nPODM Series rPODB Series	Graphic WallPod®	
			Traditional tactile buttons and LED user feedback.	Full-color touch screen provides a sophisticated look and feel.	
		9.4.1.1[i] 9.4.1.4	Individual nLight control groups (i.e.: rooms) can be easily networked together across an entire building simply by connecting them into a "backbone" made up of one or more nLight bridge devices and/or nLight AIR adapters and an nLight ECLYPSE system controller. The system controller provides programmable time clock functionality for an nLight network as well as interfaces to the SensorView suite of web-based software applications (via an Ethernet LAN / WAN connection).		
-0	Cabadulad		Network System Controller		
Shut-Off Control	Scheduled Shutoff (i.e. Timeclock)		Network System Controller		
			Additional benefits of installing an nLight backbone include remote status interface capability, and ADR interface capability.	monitoring, system-wide configuration changes, and BMS	
	Automatic Full OFF Via Occupancy Sensor	9.4.1.1[h]	nLight occupancy sensors utilize 100% digital passive infrared (PIR) detection, come in several mounting styles, and offer multiple coverage pattern options. Additionally, nLight sensors are available with patented Microphonics™ dual technology detection for rooms with obstructions. Configuring for full off vs. partial off control is done with system programming.		
	Automatic Partial OFF Via Occupancy Sensor	9.4.1.1[g]	360° Occupancy Sensor	120° WideView Corner Sensor*	
			nCM Series rCMS Series	nWV Series	
			Surface mounts to ceiling tiles or sheetrock/plaster.	Directly mounts in corner or to ceiling via repositionable ceiling bracket.	

<sup>\*</sup>Available with nLight Wired products only.

Note: This summary is for general information purposes only and is provided without any warranty as to accuracy, completeness, or otherwise. The user should read the applicable code sections for more complete and detailed descriptions of code requirements and exceptions and should consult with a professional engineering or other competent advisor before making any decision or taking any action based on this summary.

	Control Requirement	Code Provision	nLight Solu	tion Details	
	Bi-Level Lighting Control	9.4.1.1[d]	nLight provides multiple options for controlling continuous dimming luminaires. This allows spaces with several lighting types and technologies to be controlled together and with a common user experience.		
			Acuity Brands Luminaires with Networked Embedded Controls from nLight	Dimming Relay Packs	
				nPP16 Series rPP20 Series	
Light Level Control			Acuity Brands offers a wide variety of LED fixtures with factory installed integrated nLight controls that provide smooth continuous dimming.	nLight dimming relay enable control of any 0-10VDC dimmable LED luminaire.	
Light Lev	Automatic Daylight Responsive Controls for Sidelighting/ Toplighting	9.4.1.1[e] 9.4.1.1[f]	nLight offers standalone daylight harvesting sensors as well as occupancy sensors with integrated daylight harvesting. Sensors are available in various housings and provide continuous dimming control of any/all luminaires with networked embedded controls from nLight or dimming relay packs, each capable of being its own daylight zone.		
			Ceiling Mount Dimming Photocell	Recessed Mount Dimming Photocell*	
			nCM Series rCMS Series	nRM Series	
Additional Controls	Automatic Receptacle (i.e. Plug Load) Control	8.4.2	The nLight Plug Load Relay Pack is capable of switching an entire 20A rece (room) and the sensor will automatically switch off when the room is vacan	ptacle load. Simply add an occupancy sensor to an nLight Control Zone it.	
			Plug Load / Receptacle Relay Pack		
			nPP20 PL Series	rPP20 Series	

## Luminaires with Networked Embedded Controls from nLight

Acuity Brands offers the industry's broadest portfolio of luminaires with networked embedded controls from nLight. Please scan the QR code to see the current luminaires with networked embedded controls from nLight.



## **Mobile Apps**

Quick and Easy Lighting Configuration and Control In the Palm of Your Hand

## nLight Wired







## nLight BLE Radio Module

nLight wired uses the nIO BT (Bluetooth® Low Energy radio module) to communicate with the nConfig app to modify the settings and operation of the devices in an nLight zone.

The Bluetooth® word mark and logos are registered trademarks owned by Bluetooth SIG, Inc. and any use of such marks by Acuity Brands Lighting is under license.

## nConfig™

The nConfig mobile app is for nLight wired controls startups. It's a quick and easy alternative to SensorView software for smaller projects and simple programming.

## nLight AIR



### **CLAIRITY™** Pro

The CLAIRITY Pro mobile app allows you to start up, configure and troubleshoot nLight AIR wireless controls from a compatible smartphone or tablet.

# nLight®

## ASHRAE 90.1-2013 Applications Guide

In addition to being North America's leading manufacturer of indoor and outdoor luminaires, Acuity Brands offers an extensive portfolio of advanced lighting control and building technology solutions for indoor and outdoor applications, from single-room control to fully connected smart building management and space utilization. Our products, technology, expertise and support include occupancy and photosensors, centralized and distributed systems, panels, luminaire-integrated wired/wireless networked controls and IoT platform services, including space utilization solutions.

## nLight Typical Layout Drawings

http://www.acuitybrands.com/typicals

#### **ASHRAE**

https://www.ashrae.org/

## Use the Following Sections of the ASHRAE 90.1–2013 Code as Reference:

Section 8.4.2 — Automatic Receptacle Control

Section 9.4.1.1[a] — Local Control Section 9.4.1.1[b] — Manual On

Section 9.4.1.1[c] — Partial Automatic On Section 9.4.1.1[d] — Bi-Level Lighting Control

Section 9.4.1.1[e] — Automatic Daylight Responsive Control for Sidelighting Section 9.4.1.1[f] — Automatic Daylight Responsive Controls for Toplighting

Section 9.4.1.1[g] — Automatic Partial Off Section 9.4.1.1[h] — Automatic Full Off Section 9.4.1.1[i] — Scheduled Shutoff

Section 9.4.1.2 — Parking Garage Lighting Control

Section 9.4.1.4 – Exterior Lighting Control





A+ Certified solutions from Acuity Brands help you quickly and confidently select and implement lighting systems that are both compatible and consistent.

For lighting applications, A+ means verified consistent performance, visual appearance and system interoperability of all luminaires and controls within the certified solutions. For lighting professionals it means confidence that all parts of the lighting system will work together and meet common Acuity Brands specifications.

Go to www.acuitybrands.com/solutions/a-certified or contact your local Acuity Brands representative for more information.

The Bluetooth® word mark and logos are registered trademarks owned by Bluetooth SIG, Inc. and any use of such marks by Acuity Brands Lighting is under license.